




Index

Benefits of AstralPool Hot Tubs	04
Range of Hot Tubs	1(
Advanced	12
Swimspa	16
Essential	20
Commercial	24











Water and Health

The effects of water through hydromassage can treat pain and relax the most sensitive parts of the body.

Stress reduction guaranteed

A good emotional balance is achieved through the chromatherapy, music therapy and aromatherapy systems.

A new living space

Enjoy a unique moment, of peace and relaxation, and special moments with your partner, family or friends.

Unique experiences

Have a spontaneous relaxing evening, enjoy the benefits of a vigorous massage after playing sports, enjoy a massage at home every day of the week, immerse yourself in the sound of the flowing water...

European Manufacturing and Warranty

AstralPool has been designing and manufacturing hot tubs for 25 years. The designs of the hot tubs are constantly updated so that they always offer the best comfort and improve your quality of life.



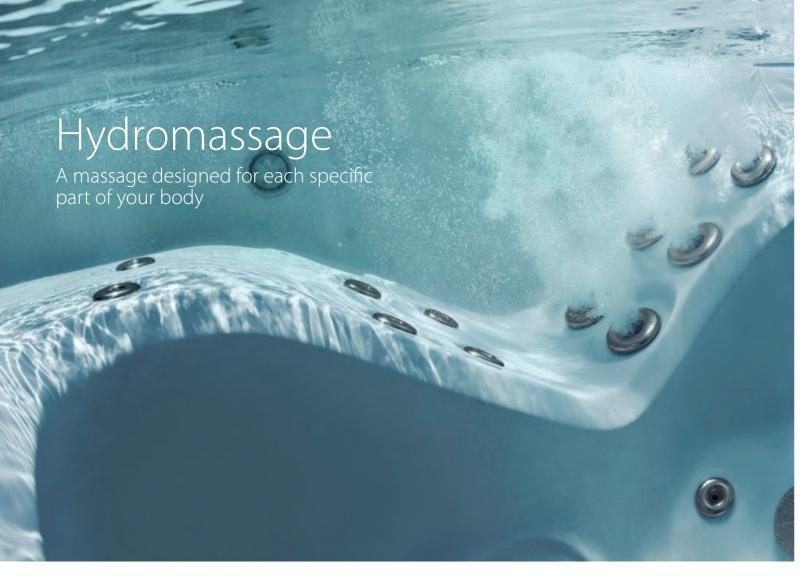





Components

Frame





Energy efficiency





Localised pressure massage

This type of massage offers continuous pressure on a specific part of the body, eliminating any muscle contractures.



Anti-stress rotation massage

Performs a circular motion with its rotary jet. Ideal for combating the stresses caused by poor posture or occasional strains.



Draining rotation massage

Thanks to the impact of the water on the body, it creates a lipoactive and body-firming effect on the body.



Reflex foot massage

Foot massages help to alleviate muscle and joint pains. This type of application produces a pleasurable sensation and helps you to sleep.



Air massage

The air bubbles have a relaxing effect on all of the muscles in the body.



EcoSpa, the best thermal insulation for your hot tub

The EcoSpa option is a vital element that has a direct impact on the hot tub's maintenance costs. EcoSpa insulation helps to retain heat and reduce the number of hours of operation of the electric heating. A properly-insulated hot tub uses less electricity. By combining the use of an isothermal cover with the EcoSpa system, you can keep the power consumption of your hot tub down to as little as €20 per month.

An efficient European hot tub:

With EcoSpa, to keep the water at 37° Without EcoSpa, to keep the water at 37°

5.28 kWh 10.80 kWh

- 1- Heavy duty ABS base.
- $\mbox{2-}\,\mbox{Second}$ insulation layer. Panel with high thermal and acoustic insulation.
- 3- Polyurethane thermal insulation layer with a density of 30%.
- 4- Insulating cover with a thickness of 100 to 130 cm.

An entertainment centre

Chromatherapy

Chromatherapy is the name of the non-conventional medicine which seeks to treat ailments and diseases with colours.

It has a biological and psychological effect. The coloured light uses physiological stimulus to stimulate spontaneous responses from the body.



Filtration and disinfection of water

The hot tub's water filtration is vital to prevent bacteria and other microbes from easily growing in the water. The filtration is the first step in the hot tub's water treatment and is performed before the chemical treatment.

There are several types of filtration: pressure cartridge filter, floating skimmer with cartridge filter and sand filter for professional systems.

The automatic disinfection system uses the effects of the ozone, by injecting ozone particles into the water through a mixing chamber, permanently eliminating contaminants.



Aroma therapy

It provides real healing properties and completes the range of benefits created by the hot tub. The natural aromas are released from the hot tub, achieving harmony and balance.

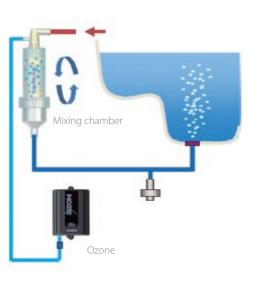


Music therapy

Music therapy seeks to use the properties and sound of the music to help achieve a balance of body and mind.
















Advanced Range

A range of hot tubs designed for the most demanding user. Ergonomic hot tubs with high performance and configuration options.

Swimspa Range

Swimspas are small residential pools. Versatile, powerful and compact. A health and wellness center available all year round.

Essential Range

The Essential range seeks to balance functionality, performance and cost.

Commercial Range

Hot tubs designed for commercial premises such as gyms, wellness centres, hotels etc. A large range of options and finishes that meet every need. Hot tubs with an acrylic and mosaic finish.

Our range of hot tubs

Advanced Range



A large model with a complete hydromassage circuit. It has five positions distributed over a large bathing space. The five positions are composed of two loungers and three seats. Each position has a different massage, allowing you to complete a full hydromassage circuit.

Atlantida 70 Hot Tub

Our leading model

BENEFITS



High performance system

Each of the massage pumps has been designed to achieve maximum power and optimal consumption. The hot tub has two powerful massage water pumps that feed the hot tub's 54 jets and 2 waterfalls and the 14 air relaxation nozzles.



Carry out your chromatherapy sessions in the hot tub. The hot tub has 5 LED lights that light up the interior of the hot tub. Each of the hot tub's external controls light up in sync with the interior of the hot



Cabinet with a modern design

A sleek, even and screwless cabinet. The modern look of the Atlantida 70 Hot Tub cabinet is sure to impress. It is available in three different colours: Graphite, Thunder and Creek.







Technical







recrimed		10		1 1 1 1 1 1 1 1 1 1 1 1 1 1 1 1 1 1 1	
Information					
	EVOLUTION	ATLANTIDA 70	PACIFIC 50	OCEAN 40	
General Specifications					
Dimensions (± 1 cm)	233 x 233 x 91	216 x 216 x 90	216 x 198 x 90	216 x 148 x 90	
Positions (Seats / Loungers)	5 (3 / 2)	5 (3 / 2)	6 (5 / 1)	3 (2 / 1)	
Acrylic Colour					
Cabinet Colour			Cameo Pearl 64-Pearl Shadow 46-Blue Marble Thunder Creek		
Without Cabinet	Optional	Optional	Optional	Optional	
Characteristics					
ECOSpa double thermal insulation	Optional	Optional	Optional	Optional	
Bluetooth 4.1 audio system	Optional	Optional	Optional	Optional	
Lumiplus chromatherapy LED	Yes	Yes	Yes	Yes	
Stainless steel jets	Yes	Yes	Yes	Yes	
Stainless steel bar	Yes	Yes	Yes	Yes	
Features					
Stainless steel jets	54	54	52	16	
Air nozzles	16	14	10	10	
Waterfalls	1	2	2	2	
Headrests	3	3	3	1	
Digital control panel	2	1	1	1	
Disinfection system	Ozone	Ozone Ozone		Ozone	
Aroma therapy	Yes	Yes		Yes	
Chromatherapy	5 Leds + Illuminated Acc.	5 Leds + Illuminated Acc.	5 Leds + Illuminated Acc.	5 Leds + Illuminated Acc.	
Frame and Cover					
Heavy duty metal frame	Yes	Yes	Yes	Yes	
Insulating ABS base	Yes	Yes	Yes	Yes	
Isothermal cover	Yes	Yes	Yes	Yes	
Equipment					
Filtration pump	250 W	250 W	250 W	250 W	
Massage pump	2 x 2.2 kW / 3 HP	2 x 1.8 kW / 2.5 HP	2 x 1.8 kW / 2.5 HP	1.8 kW / 2.5 HP	
Air massage pump	400 W	400 W	400 W	400 W	
Electric heating	3 kW	3 kW	3 kW	3 kW	
Electrical power and Capacity					
Low amp power required (W)	5,200 W	4,400 W	4,400 W	3.250 W	
Power required (A) at 230 V	22.6 A	19.1 A	19.1 A	14.1 A	
Voltage 230 V	Yes	Yes	Yes	Yes	
Water capacity	1,610	1,138	980	700	
Weight of hot tub (Empty/Full)	378 kg / 1,988 kg	327 kg / 1,227 kg	305 kg / 1,285 kg	229 kg / 929 kg	

Swimspa Range



Creta is the most compact Swimspa on the market. It has a large bathing space and a complete hydromassage area. At 4 metres long and 2.3 metres wide, it is spacious but compact hot tub: an all-in-one product.

Swimspa Creta

Our leading model



Fitness, swimming and rowing

Turn your Swimspa into a health centre: do different exercises with the elastic bands, exercise your body in the rowing zone or comfortably swim inside it, using the pole and harness.



BENEFITS

Maximum Power and Performance

The Swimspa Creta is fitted with equipment that offers unbeatable performance. It is equipped with 52 jets, three massage massage pumps and a complete LED lighting system.









A swimming pool for the whole year

The Swimspa Creta has a heating system that is perfect for maintaining the desired temperature throughout the year. Enjoy healthy bathing, fun times with your family or fitness sessions at home, with no limits.

Technical Information





	MEDITERRANEA	CRETA
General Specifications		
Dimensions (± 1 cm)	500 x 230 x 138	400 x 230 x 138
Positions (Seats / Loungers)	3 (2 / 1)	4 (2 / 1 / 1)
Acrylic Colour	44-White 59-Ste	erling 46-Blue Marble
Cabinet Colour	Coasta	l Grey
Without Cabinet	Optional	Optional
Characteristics		
ECOSpa double thermal insulation	Optional	Optional
Bluetooth 4.1 audio system	Optional	Optional
Lumiplus chromatherapy LED	Yes	Yes
Stainless steel jets	Yes	Yes
Stainless steel bar	Yes	Yes
WIFI Touch Panel	Optional	Optional
Features		
Stainless steel jets	25+5 Turbo Jets	48+4 Turbo Jets
Air nozzles	-	-
Waterfalls	1	1
Headrests	1	1
Digital control panel	2	2
Disinfection system	Ultraviolet	Ultraviolet
Aroma therapy	-	-
Chromatherapy	5 Leds + Illuminated Acc.	5 Leds + Illuminated Acc.
Frame and Cover		
Heavy duty metal frame	Yes	Yes
Insulating ABS base	Yes	Yes
Isothermal cover	Yes	Yes
Equipment		
Filtration pump	250 W	250 W
Massage pump	3 x 2,2 kW / 3 HP	3 x 2,2 kW / 3 HP
Air massage pump	-	-
Electric heating	3 kW	3 kW
Electrical power and Capacity		
Low amp power required (W)	7.000 W	7.000 W
Power required (A) at 230 V	30,4 A	30,4 A
Voltage 230 V	Yes	Yes
Water capacity	8.500	6.000
Weight of hot tub (Empty/Full)	1.177 kg / 9.677 kg	1.150 kg / 7.150 kg





Essential Range



A hot tub with basic equipment

The Select hot tub and the models in the Essential range provide a balance between performance, features and cost.

Hot tubs with a basic format, designed to offer the user a customised thermal system.



BENEFITS

Ergonomics and design

Its design allows your figure to comfortably adapt to each of the hot tub's position. The lounger and seats have been designed for your comfort, with smooth lines and the necessary depth and inclination for high-quality bathing.





The Select hot tub model has five seating positions and a fully-equipped lounger. A fully ergonomic model which provides a different massage in each of its positions. It has two waterfalls for cervical massages and a complete reflexotherapy massage area where you can receive a full foot massage.

Silent filtration

The filtration circuit is composed of a silent filtration system and a separate circuit, allowing the hot tub's water to be continuously filtered and cleaned at a low cost. The pump's low power consumption allows long periods of filtration. As it is a silent pump, this can be done at any time of the day.

Select Hot Tub

Our leading model



Technical







recrimical	130			
Information				
	SELECT	EMOTION	EQUILIBRE	CORNER
General Specifications	3222	<u> </u>		20111211
Dimensions (± 1 cm)	216 x 198 x 90	216 x 198 x 90	216 x 148 x 90	166 x 200 x 71
Positions (Seats / Loungers)	6 (5 / 1)	5 (3 / 2)	3 (2 / 1)	2 (1 / 1)
				,
Acrylic Colour			UNITED STATES	
		44-White 59-Sterling 72-Cameo P	Open CA Dead Charless AC Dive Mark In	
		44-White 59-Sterling 72-Cameo P	Pearl 64-Pearl Shadow 46-Blue Marble	
Cabinet Colour		18,000		
Casinet colour				
		Graphite Thunder	Coastal Grey	
Without Cabinet	Optional	Optional	Optional	Optional
Characteristics				
ECOSpa double thermal insulation	Optional	Optional	Optional	Optional
Bluetooth 2.1 audio system	Optional	-	-	-
Lumiplus chromatherapy LED	Optional	-	-	-
Stainless steel jets	Yes	Yes	Yes	Yes
Stainless steel bar	-	-	-	-
Features				
Stainless steel jets	52	34	24	22
Air nozzles	-	-	-	7
Waterfalls	2	-	-	2
Headrests	3	1	1	2
Digital control panel	1	1	1	1
Disinfection system	Ozonator	Ozonator	Ozonator	Ozonator
Aroma therapy	-	-	-	Yes
Chromatherapy	1 LED	1 LED	1 LED	1 LED
Frame and Cover				
Heavy duty metal frame	Yes	Yes	Yes	Yes
Insulating ABS base	Yes	Yes	Yes	Yes
Isothermal cover	Yes	Yes	Yes	Yes
Equipment				
Filtration pump	250 W	-	-	250 W
Massage pump	2 x 1.8 kW / 2.5 HP	1 x 2.2 kW / 3 HP 2 Spd	1 x 2.2 kW / 3 HP 2 Spd	1.8 kW / 2.5 HP
Air massage pump		-	-	400 W
Electric heating	3 kW	3 kW	3 kW	3 kW
Electrical power and Capacity				
Low amp power required (W)	3,870 W	3,460 W	3,460 W	3,250 W
Power required (A) at 230 V	16.8 A	15.0 A	15.0 A	14.1 A
Voltage 230 V	Yes	Yes	Yes	Yes
Water capacity	980 l	900 l	700	360
Weight of hot tub (Empty/Full)	305 kg / 1,285 kg	292 kg / 1,192 kg	229 kg / 929 kg	197 kg / 557 kg

Commercial Range



High-quality finish

Each of the hot tubs in the Commercial range is manufactured with the finest materials to ensure the product's performance in your business.

Systems with added value

The hot tubs in the Commercial range not only offer the customer a product designed for hydromassages. With its LED lighting options, it can be used as a genuine chromatherapy treatment centre.

Professional filtration

The Commercial hot tubs' filtration systems are designed for intensive product use. The size of each pump ensures greater durability and reliability. Filtration is performed by professional filtration pumps and sand filters, in order to comply with the most stringent regulations.



The Tokyo model hot tub is designed for highly demanding public facilities. It is the perfect model for anyone who wants to offer their customers a high-quality massage by providing a large bathing space with different positions.

Tokyo Hot Tub

Our leading model



Technical Information

Power required (A)

Voltage

Surge tank

Surge tank



27.5 A

400 V III + N

2,000 |

27.5 A

400 V III + N

2,000 |

23 A

400 V III + N

2,000 |

400 V III + N

1,000 |



















23 A

400 V III + N

2,000 |

400 V III + N

1,000 |

information	C							- The state of the		
	TOKYO 70	WELLMAX	OLYMPIA	COLISEUM	ODISEA 20	VENECIA	CASIOPEA	FORMENTERA	MIRAGE 40	LAKE
General Specifications										
Dimensions (± 1 cm)	340 X 240	460 x 281	379 x 249	Ø 297	Ø 230	228 x 228	225 x 225	218 x 199	Ø 250	379 x 249
Positions (Seats / Loungers)	7 (6 / 1)	7 (5 / 2)	11 (11 / -)	10 (10 / -)	5 (5 / -)	6 (6 / -)	4 (4 / -)	4 (4 / -)	6 (6 / -)	11 (11 / -)
Water capacity	2,200	2,940	2,490	1,944	1,120	1,200	782 l	959 l	1,410	2,490
Empty hot tub weight	373 kg	508 kg	373 kg	224 kg	163 kg	147 kg	143 kg	250 kg	353 kg	373 kg
Full hot tub weight	2,573 kg	3,448 kg	2,863 kg	2,168 kg	1,283 kg	1,347 kg	925 kg	1,209 kg	1,763 kg	2,863 kg
Colour shell finish		44-White 46-Blue Marble		44-White	59-Sterling	72-Cameo Pearl 64-Pear	rl Shadow 46-Blue N	Marble	A02 A72	A20 A13
Characteristics										
Number of jets	58	53	16	16	8	6	4	12	26	16
Air nozzles	21	10	20	18	10	14	7	28	12	20
Colour jets	Stainless st.	Stainless st.	White	White	White	White	White	White	White	White
Headrests	2	2	-	-	-	-	-	4	-	-
Waterfall	Optional	-	-	-	-	-	-	-	-	-
Spotlight	Yes	Yes	Yes	Yes	Yes	Yes	Yes	Yes	Yes	Yes
Chromatherapy LED spotlights	4 LEDs	2 LEDs	1 optional LED	1 optional LED	1 optional LED	Optional	1 optional LED	1 optional LED	Yes 1 LED	Yes 1 LED
Galvanised metal frame	Yes	Yes	Yes	Yes	Yes	Yes	Yes	Yes	Yes	Yes
Isothermal cover	Optional	Optional	Optional	Optional	Optional	Optional	Optional	Optional	Optional	Optional
Piezoelectric push buttons	3	4	2	2	2	2	2	2	2	2
Compact kit	Kit 75 3M	Kit 75 3M	Kit 75 2M	Kit 75 2M	Kit 50	Kit 50	Kit 50	Kit 75 2M	Kit 75 2M	Kit 75 2M
Hot tub filtration system		2								
Filter	Ø 650	Ø 650	Ø 650	Ø 650	Ø 500	Ø 500	Ø 500	Ø 650	Ø 650	Ø 650
Filtration pump	0.82 kW	0.82 kW	0.82 kW	0.82 kW	0.60 Kw	0.60 Kw	0.60 Kw	0.82 kW	0.82 kW	0.82 kW
Massage pump (P1)	2 x1.81Kw+2.7Kw	2 x1.81Kw+2.7Kw	2 x 1.81 Kw	2 x 1.81 Kw	1.4 Kw	1.4 Kw	1.4 Kw	2 x 1.81 Kw	2 x 1.81 Kw	2 x 1.81 Kw
Blower pump	1.3 Kw	1.3 Kw	1.3 Kw	1.3 Kw	1.3 Kw	1.3 Kw	1.3 Kw	1.3 Kw	1.3 Kw	1.3 Kw
Electric heating	6 Kw	6 Kw	6 Kw	6 Kw	6 Kw	6 Kw	6 Kw	6 Kw	6 Kw	6 Kw
Ozonator	Yes	Yes	Optional	Optional	Optional	Optional	Optional	Optional	Optional	Optional
Water/water heat exchanger 20 Kw	Optional	Optional	Optional	Optional	Optional	Optional	Optional	Optional	Optional	Optional
Push Buttons / Control	Piezoelectric	Piezoelectric	Piezoelectric	Piezoelectric	Piezoelectric	Piezoelectric	Piezoelectric	Piezoelectric	Piezoelectric	Piezoelectric
Low amp power required (W)	14,485 W	14,485 W	11,802 W	11,802 W	9,362 W	9,362 W	9,362 W	11,802 W	11,802 W	11,802 W

18.1 A

400 V III + N

1,000 |

400 V III + N

400 V III + N

400 V III + N



info@astralpool.com

www.astralpool.com/spas



